

NOAA's Oil Spill Response

Understanding Tar Balls

What are Tar Balls and How Do They Form?

Tar balls, the little, dark-colored pieces of oil that stick to our feet when we go to the beach, are actually remnants of oil spills. When crude oil (or a heavier refined product) floats on the ocean surface, its physical characteristics change.

During the first few hours of a spill, the oil spreads into a thin slick. Winds and waves tear the slick into smaller patches that are scattered over a much wider area. Various physical, chemical, and biological processes change the appearance of the oil. These processes are generally called "weathering."

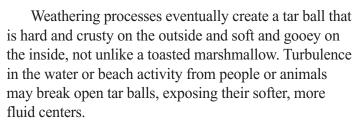
Initially, the lighter components of the oil evaporate much like a small gasoline spill. In the cases of heavier types of oil, such as crude oil or home heating oil, much

of the oil remains behind. At the same time, some crude oils mix with water to form an emulsion that often looks like chocolate pudding.

This emulsion is much thicker and stickier than the original oil. Winds and waves continue to stretch and tear the oil patches into smaller pieces, or tar balls. While some tar balls may be as large as

pancakes, most are coin-sized. Tar balls are very persistent in the marine environment and can travel hundreds of miles.

How Long Will Tar Balls Remain Sticky?



Scientists have not been very successful at creating weathered tar balls in the laboratory and measuring the thickness of the crusty outer layer. Therefore, we don't know how much energy is needed to rupture a tar ball.

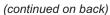
We do know that temperature has an important effect on the stickiness of tar balls. As air and water temperatures increase, tar balls become more fluid and,

therefore, sticky — similar to an asphalt road warmed by the summer sun.

Another factor influencing stickiness is the amount of particulates and sediments present in the water or on the shoreline, which can adhere to tar balls. The more sand and debris attached to a tar ball, the more difficult it is to break the tar ball open. These

factors make it extremely difficult to predict how long a tar ball will remain sticky.









Are Tar Balls Hazardous to Your Health?

For most people, an occasional brief contact with a small amount of oil, while not recommended. will do no harm. However, some people are especially sensitive to chemicals, including

the hydrocarbons found in crude oil and petroleum products. They may have an allergic reaction or develop rashes even from brief contact with oil. In general, we recommend that contact with oil be avoided.

If contact occurs, wash the area with soap and water, baby oil, or a widely used, safe cleaning compound such as the cleaning paste sold at auto parts stores. Avoid using solvents, gasoline, kerosene, diesel fuel, or similar products on the skin. These products, when applied to skin, present a greater health hazard than the smeared tar ball itself.

Tar Ball Bits and Pieces

Beach Cleanup

There is no magic trick to making tar balls disappear. Once tar balls hit the beaches, they may be picked up by hand or by beach-cleaning machinery. If the impact is severe, the top layer of sand containing the tar balls may be removed and replaced with clean sand.

Are there more tar balls on beaches along the East Coast than on the West Coast?

The number of tar balls found on the beach depends on several factors: tanker traffic, wind patterns, sea currents, whether an oil spill occurred recently, and how often the beach is cleaned.

Obviously, some beaches may have more tar balls than others, but to our knowledge, East Coast beaches are not necessarily more polluted with tar balls than beaches along the West Coast of the United States.

Reporting

New tar balls appearing on a beach may indicate an oil spill. If you notice unusual numbers of tar balls on the beaches, call the U.S. Coast Guard any time at 800-424-8802.

References


Agency for Toxic Substances and Disease Registry. 1999. Toxicological Profile for Total Petroleum Hydrocarbons (TPH). Atlanta: U.S. Department of Health and Human Services. 231 pp.

Fingas, M.F., W.S. Duval, and G. B. Stevenson. 1979. The Basics of Oil Spill Cleanup. Hull, Quebec, Canada: Minister of Supply and Services. 155 pp.

Payne, J.R., and C.R. Philips. 1985. Petroleum Spills in the Marine Environment: Chemistry and Formation of Water-in-Oil Emulsions and Tar Balls. Chelsea, MI: Lewis Publishers. 148 pp.

For additional information:

http://response.restoration.noaa.gov



http://response.restoration.noaa.gov/adios

NOAA's Office of Response and Restoration Emergency Response Division: 206-526-6317

Learn more about NOAA's response to

the BP oil spill at

http://response.restoration.noaa.gov/deepwaterhorizon.

To learn more about NOAA, visit http://www.noaa.gov.

